

LAMBTON GROUP POLICE SERVICES BOARD Detachment Commander C.C. (CHRIS) AVERY NOVEMBER / DECEMBER 2022

# CALLS FOR SERVICE BILLING WORKGROUPS



**Drugs** Includes trafficking, production, and importation of drugs including marihuana, cocaine, heroin, crystal meth or other controlled substances. It also includes occurrences related to indoor/outdoor grow labs.

**Drug Possession** Includes all occurrences where the most serious violation is possession of marihuana, cocaine, heroin, crystal meth or other controlled substance. It also includes other minor drug related offences.

**Operational** calls for service are non-criminal events that police attend to. These include animal complaints, non- criminal domestic disturbances, missing persons, noise complaints, property – lost or found, sudden deaths, and assist public calls.

**Operational 2** Includes false alarms, keep the peace and 911 calls/911 hang-ups. Due to the higher frequency of these calls, they have been separated out from the 'Operational' category and allocated a lower time standard. Traffic incidents are excluded.

**Other Criminal Code Violations** The majority of offences counted in the Other Criminal Code Offences group are criminal offences that are not directed to people or related to property. It is similar to the group that Statistics Canada uses when reporting 'Other Criminal Code'. These include prostitution, offensive weapons, bail violations, counterfeiting, disturb the peace, indecent acts, breach of probation, and bribery.

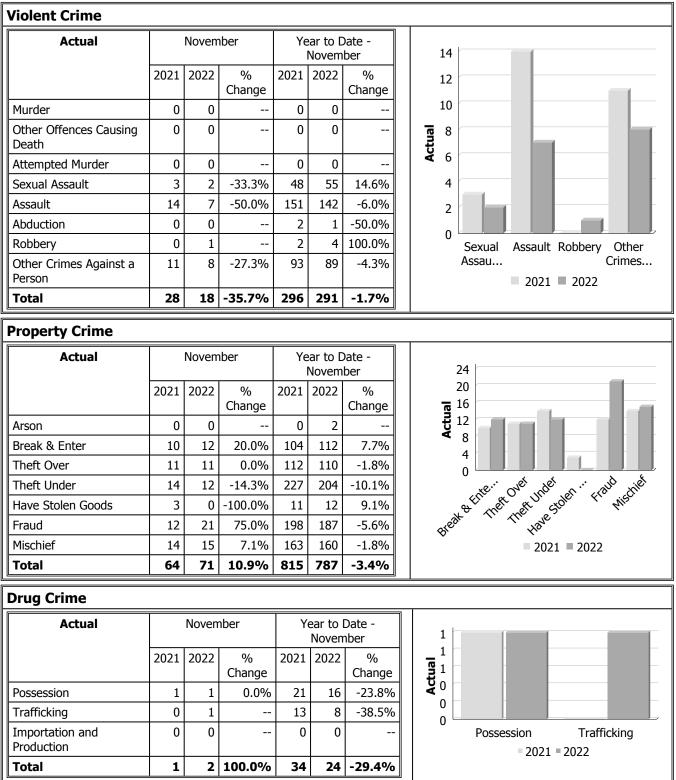
**Property Crime Violations** This category is similar to the group that Statistics Canada uses when reporting 'Property Crimes'. These include arson, break and enter, theft, possession of stolen goods, mischief, identity theft, and some frauds.

**Statutes & Acts** Includes provincial statutes, primarily the Mental Health Act, Landlord Tenant Act and Trespass to property offences. It also includes custody dispute calls.

*Traffic* Includes motor vehicle collisions of all severities (property damage, personal injury and fatalities) and road rage incidents reported to police.

**Violent Crimes** The majority of offences counted in the Violent Crimes group are crimes against persons. This category is similar to the group that Statistics Canada uses when reporting 'Violent Crimes'. These include homicides, attempted murders, assaults, threats and robberies.

#### Police Services Board Report for LAMBTON OPP Records Management System November - 2022



#### Police Services Board Report for LAMBTON OPP Records Management System November - 2022

Clearance Rate							1				
Clearance Rate		Novemb	er	Year to	o Date - N	lovember	100%			1	
	2021	2022	Difference	2021	2022	Difference	80%				
Violent Crime	46.4%	44.4%	-2.0%	60.8%	57.0%	-3.8%	60% 40%		1		
Property Crime	14.1%	12.7%	-1.4%	10.6%	9.8%	-0.8%	20%	-			
Drug Crime	100.0%	50.0%	-50.0%	76.5%	87.5%	11.0%	0%	Violent Crim	Property Cri	Drug Crime	Total (Viole
Total (Violent, Property & Drug)	31.4%	26.3%	-5.1%	31.2%	29.6%	-1.6%		Ci iii	2021		(1010

#### Unfounded

Unfounded		Novem	ber		ear to [ Noverr		Total (Violent, Property			
	2021	2022	% Change	2021	2022	% Change	& Drug)	)	8	
Total (Violent, Property & Drug)	14	6	-57.1%	132	107	-18.9%		- 202	21 = 2022	10

#### Criminal Record and Vulnerable Sector Screening Checks

Actual	I	Novem	ber	-	ar to D Novemt		Criminal Record					
	2021	2022	% Change	2021	2022	% Change	Vulnerable Secto			,		
Criminal Record Checks	35	65	85.7%	363	482	32.8%		0	80	160	240	320
Vulnerable Sector Screening Checks	219	277	26.5%	1,525	2,556	67.6%	= 2021 = 2022					

Data contained within this report is dynamic in nature and numbers will change over time as the Ontario Provincial Police continue to investigate and solve crime.

#### Data Utilized

- Major Crimes

- Niche RMS All Offence Level Business Intelligence Cube

#### Police Services Board Report for LAMBTON OPP Records Management System December - 2022

				Dec	ember	· - 2022			
Violent Crime									
Actual		Decem	ıber	Y	ear to I Decem			14	
	2021	2022	% Change	2021	2022	% Change		12	
Murder	1	0	-100.0%	1	0	-100.0%		10	
Other Offences Causing Death	0	0		0	0			Actual 8	
Attempted Murder	0	0		0	0			<b>X</b> 6	
Sexual Assault	2	0	-100.0%	50	55	10.0%		4	
Assault	8	13	62.5%	159	155	-2.5%		2	
Abduction	0	0		2	1	-50.0%			
Robbery	0	0		2	4	100.0%		0	Murder Sexual Assault Other
Other Crimes Against a Person	1	10	900.0%	94	99	5.3%			Assau Crimes 2021 2022
Total	12	23	91.7%	308	314	1.9%			
Property Crime									
	1	Deser					1 1		
Actual		Decem			ear to [ Decem	ber		20	
	2021	2022	% Change	2021	2022	% Change		16 <b>1</b> 2	
Arson	1	0	-100.0%	1	2	100.0%		<b>Actual</b> 8	
Break & Enter	9	8	-11.1%	113	120	6.2%		4	
Theft Over	8	12	50.0%	120	122	1.7%			
Theft Under	10	13	30.0%	237	217	-8.4%			to ser out whet an could die
Have Stolen Goods	1	1	0.0%	12	13	8.3%		Y	ASON FILE." OVER UNDER "FROND FLOOR THE RECTIENCE OVER THE COMPLETE THE THE THE THE STORE TO PROVIDE THE PROVIDENCE OF T
Fraud	16	18	12.5%	214	205	-4.2%		exe exe	sat i Ti Have
Mischief	11	17	54.5%	174	177	1.7%		·	2021 2022
Total	56	69	23.2%	871	856	-1.7%			
Drug Crime									
Actual		Decem	iber		ar to D Decem			3	
	2021	2022	% Change	2021	2022	% Change		2 2 1 2	
Possession	2	3	50.0%	23	19	-17.4%		¥ 1	
	1	<u>م</u>		13	8	-38.5%		_	-
Trafficking	0	0			-			∩	
Trafficking Importation and Production	0	0		0	0			0 🗆	Possession = 2021 = 2022

#### Police Services Board Report for LAMBTON OPP Records Management System December - 2022

Clearance Rate											
Clearance Rate		Decemb	er	Year to	o Date - E	December	80%				
	2021	2022	Difference	2021	2022	Difference	70% 60% 50%		1		
Violent Crime	75.0%	52.2%	-22.8%	61.4%	56.7%	-4.7%	40% 30%				
Property Crime	12.5%	11.6%	-0.9%	10.7%	9.9%	-0.8%	20% 10%				-
Drug Crime	50.0%	66.7%	16.7%	75.0%	85.2%	10.2%	0%	Violent	Property	Drug	Total
Total (Violent, Property & Drug)	30.3%	25.5%	-4.8%	31.2%	29.3%	-1.9%		Crim	Cri 2021	Crime 2022	(Viole

#### Unfounded

Unfounded	December				ear to [ Decem		Total (Violent, Property				
	2021	2022	% Change		2022	% Change	& Drug)		4	8	12
Total (Violent, Property & Drug)	9	9	0.0%	141	116	-17.7%		-	= 2021 = 2	2022	

#### Criminal Record and Vulnerable Sector Screening Checks

Actual	I	Decem	ber	-	ear to D Decemt		Criminal Record					
	2021	2022	% Change	2021	2022	% Change	Vulnerable Secto			,		
Criminal Record Checks	15	27	80.0%	378	509	34.7%		0	40	80	120	160
Vulnerable Sector Screening Checks	132	131	-0.8%	1,657	2,687	62.2%	= 2021 = 2022					

Data contained within this report is dynamic in nature and numbers will change over time as the Ontario Provincial Police continue to investigate and solve crime.

#### Data Utilized

- Major Crimes

- Niche RMS All Offence Level Business Intelligence Cube

#### Police Services Board Report for LAMBTON OPP Collision Reporting System November - 2022

	Novem	ıber	Y					-				
2021	2022	% Change	2021	2022	% Change							
0	0		4	5	25.0%		-					
5	4	-20.0%	71	74	4.2%							
118	113	-4.2%	659	772	17.1%		-		Fatal	Personal	-	-
123	117	-4.9%	734	851	15.9%					, ,		age
	2021 0 5 118	2021         2022           0         0           5         4           118         113	Change           0         0           5         4           118         113	2021         2022         % Change         2021           0         0          4           5         4         -20.0%         71           118         113         -4.2%         659	Noven           2021         2022         %         2021         2022           Change         2001         2022           0         0          4         5           5         4         -20.0%         71         74           118         113         -4.2%         659         772	Vovember           2021         2022         % Change         2021         2022         % Change           0         0          4         5         25.0%           5         4         -20.0%         71         74         4.2%           118         113         -4.2%         659         772         17.1%	November           2021         2022         %         2021         2022         %           Change         2021         2022         %         Change           0         0          4         5         25.0%           5         4         -20.0%         71         74         4.2%           118         113         -4.2%         659         772         17.1%	November         Year to Date - November         100           2021         2022         %         2021         2022         %         80           2021         2022         %         2021         2022         %         60         40           0         0          4         5         25.0%         4         20         10         20           118         113         -4.2%         659         772         17.1%         74         4.2%         117         117         117         111	November         Year to Date - November         100           2021         2022         % Change         2021         2022         % Change           0         0          4         5         25.0%           5         4         -20.0%         71         74         4.2%           118         113         -4.2%         659         772         17.1%	November       Year to Date - November       100         2021       2022       %       2021       2022       %         2021       2022       %       Change       %       60       60         0       0        4       5       25.0%       40       20       20         5       4       -20.0%       71       74       4.2%       0       60       40       20       0       60       40       20       0       60       40       20       0       60       40       20       0       60       40       20       0       60       40       20       0       60       40       20       0       60       40       20       0       60       40       20       0       60       40       20       0       60       40       20       0       60       40       20       0       60       40       20       0       60       40       20       0       60       40       20       0       60       40       20       60       60       40       20       60       60       40       20       60       60       40       20<	November         Year to Date - November         100           2021         2022         %         2021         2022         %           2021         2022         %         Change         %         60         60           0         0          4         5         25.0%         20         20           5         4         -20.0%         71         74         4.2%         0         Fatal         Personal Injury           118         113         -4.2%         659         772         17.1%         Fatal         Personal Injury	November         Year to Date - November           2021         2022         %           2021         2022         %           Change         2021         2022         %           0         0          4         5         25.0%           5         4         -20.0%         71         74         4.2%           118         113         -4.2%         659         772         17.1%         Fatal         Personal         Prope

# Fatalities in Detachment Area

	t Al Cu										
Incide	ents				Nover	nber		Year	to Dat	te -	November
				2021	2022	% Ch	ange	2021	2022	2	% Change
Motor Vehicle Collision	Fatal Incide	ents		0	0			4		4	0.0%
	Alcohol Rel	ated		0	0			0		1	
Off-Road Vehicle	Fatal Incidents			0	0			0		1	
	Alcohol Related			0	0			0		0	
Motorized Snow Vehicle	Fatal Incidents			0	0			0		0	
	Alcohol Rel	ated		0	0			0		0	
Persons Killed			No	vemb	er			Year to I	Date -	Nov	vember
		2021	2022	2	% Chai	nge	2021	20	22		% Change
Motor Vehicle Collision	Notor Vehicle Collision			0				5	5		0.0%
Off-Road Vehicle 0				0				0	2		
Motorized Snow Vehicle 0				0				0	0		

# Police Services Board Report for LAMBTON OPP Collision Reporting System November - 2022

Primary Causal Fac	tors i	n Fat	al Moto	r Veh	icle C	Collisions	5					
Incidents	Nover	nber		Year t Nover	to Date nber	9 -			_			
	2021	2022	% Change	2021	2022	% Change			5 4			
Speeding as a contributing factor	0	0	0	2	1	-50.00%		ents	•			
Where alcohol is involved	0	0	0	0	1	0		Incidents	2			
Wildlife as a contributing factor	0	0	0	0	0	0			1	/		
Inattentive driver as a contributing factor	0	0	0	0	0	0			0	iing	nol	Hife or
Persons Killed	Nover	nber		Year t Nover	to Date nber	9 -			¢	Rec	AICO	wildlife Dr
	2021	2022	% Change	2021	2022	% Change						1 ■ 2022
Seatbelt as a contributing factor	0	0	0	0	2	0						

#### **Data Utilized**

SQL online application reporting system – OPP CRS 2.3.09
 Collision Reporting System Business Intelligence Cube

#### Police Services Board Report for LAMBTON OPP Collision Reporting System December - 2022

llisions	by Ty	уре								
	Decem	ıber	Y				80 70 60			
2021	2022	% Change	2021	2022	% Change		40 40 30			
0	1		4	6	50.0%		20			
6	6	0.0%	73	74	1.4%		10			
77	75	-2.6%	670	767	14.5%		-	Fatal	Personal	Property
83	82	-1.2%	747	847	13.4%				, ,	Damage
	2021 0 6 77	Decem           2021         2022           0         1           6         6           77         75	Change           0         1           6         6           77         75	December         Y           2021         2022         % Change         2021           0         1          4           6         6         0.0%         73           77         75         -2.6%         670	December         Year to December           2021         2022         %         2021         2022           0         1          4         6           6         6         0.0%         73         74           77         75         -2.6%         670         767	December         Year to Date - December           2021         2022         % Change         2021         2022         % Change           0         1          4         6         50.0%           6         6         0.0%         73         74         1.4%           77         75         -2.6%         670         767         14.5%	December         Year to Date - December           2021         2022         % Change         2021         2022         % Change           0         1          4         6         50.0%           6         6         0.0%         73         74         1.4%           77         75         -2.6%         670         767         14.5%	December         Year to Date - December         80 70           2021         2022         % Change         2021         2022         % Change           0         1          4         6         50.0%           6         6         0.0%         73         74         1.4%           77         75         -2.6%         670         767         14.5%	December       Year to Date - December       State         2021       2022       %       2021       2022       %         0       1        4       6       50.0%       10         6       6       0.0%       73       74       1.4%       6       Fatal         83       82       -1.2%       747       847       13.4%       5       Fatal	December         Year to Date - December         Star           2021         2022         %         2021         2022         %           0         1          4         6         50.0%         10         0         1          4         6         50.0%         10         0         Fatal         Personal         10         10         0         10         0         10 </td

# Fatalities in Detachment Area

Incide	nts				Decen	nber		Year	to Da	te -	December
			2	2021	2022	% Ch	nange	2021	2022	2	% Change
Motor Vehicle Collision	Fatal Incide	ents		0	1			4		5	25.0%
	Alcohol Rel	ated		0	0			0		1	
Off-Road Vehicle	Fatal Incidents			0	0			0		1	
	Alcohol Related			0	0			0		0	
Motorized Snow Vehicle	Fatal Incidents			0	0			0		0	
	Alcohol Rel	ated		0	0			0		0	
Persons Killed			Dec	cembe	er			Year to I	Date -	Dec	cember
		2021	2022	2	% Char	nge	2021	20	22		% Change
Motor Vehicle Collision	Notor Vehicle Collision			1				5	6		20.0%
Off-Road Vehicle 0				0				0	2		
Motorized Snow Vehicle 0				0				0	0		

# Police Services Board Report for LAMBTON OPP Collision Reporting System December - 2022

Primary Causal Fac	tors i	n Fat	al Moto	r <b>Veh</b>	icle C	Collisions	5					
Incidents	Decer	nber		Year to Date - December					_			
	2021	2022	% Change	2021	2021 2022 % Chan				5 4			
Speeding as a contributing factor	0	0	0	2	1	-50.00%		ante 1	•			
Where alcohol is involved	0	0	0	0	1	0		Incidente	2			
Wildlife as a contributing factor	0	0	0	0	0	0			1			
Inattentive driver as a contributing factor	0	0	0	0	0	0			0	ting	riol	Alife Or
Persons Killed	Decer	nber		Year t Decer	to Date nber	<u>)</u> -			c	Reeu	PICO.	wildlife Dr
	2021	2022	% Change	2021	2022	% Change						tr <sup>o</sup> 1 ■ 2022
Seatbelt as a contributing factor	0	1	0	0	3	0						

#### **Data Utilized**

SQL online application reporting system – OPP CRS 2.3.09
 Collision Reporting System Business Intelligence Cube

Public Complaints	
Policy	2
Service	0
Conduct	0

# **Date information collected from Professional Standards Bureau Commander Reports:** 2023-01-24 **Data Source**

Ontario Provincial Police, Professional Standards Bureau Commander Reports

- Includes all public policy, service and conduct complaints submitted to the Office of the Independent Police Review Director (OIPRD)

Secondary Employment
----------------------

Intelligence Led Policing - Crime Abatement Strategy	
Number of Offenders in Program	4
Number of Offenders Charged	0
Number of Charges Laid	0
Number of Checks Performed	0

**Date information was collected from Records Management System:** 2023-01-24

Daily Activity Reporting Patrol Hours	
Total Hours	2022/Nov
Number of Cruiser Patrol Hours	231.25
Number of Motorcycle Patrol Hours	0.00
Number of Marine Patrol Hours	0.75
Number of ATV Patrol Hours	0.00
Number of Snowmobile Patrol Hours	0.00
Number of Bicycle Patrol Hours	0.00
Number of Foot Patrol Hours	56.75
Number of School Patrol Hours	168.25

Data source (Daily Activity Reporting System) date: 2023/01/21

#### Police Services Board Report for LAMBTON OPP 2022/Dec

Public Complaints	
Policy	2
Service	0
Conduct	0
Date information callested from Drofessional Standards Bureau	Commendary Domester 2022 01 20

# **Date information collected from Professional Standards Bureau Commander Reports:** 2023-01-26 **Data Source**

Ontario Provincial Police, Professional Standards Bureau Commander Reports

- Includes all public policy, service and conduct complaints submitted to the Office of the Independent Police Review Director (OIPRD)

Secondary Employment		
Secondary Employment		

Intelligence Led Policing - Crime Abatement Strategy	
Number of Offenders in Program	4
Number of Offenders Charged	0
Number of Charges Laid	0
Number of Checks Performed	0

Date information was collected from Records Management System: 2023-01-26

## TRAFFIC

	Victim	IS		Collisi	Collisions								
	Total	# of Deceased			# of PI	# of PD		Alcohol/Drugs Involved		# of CMV	# of Single		
					Fatal			Yes	No	U/K		Veh.	
NOVEMBER	16	1	15	96	1	12	83	2	90	4	5	69	
DECEMBER	10	0	10	75	0	6	68	2	68	5	9	51	
Total	26	1	25	171	1	18	151	4	158	9	14	120	

# **FESTIVE RIDE**

17NOV22 - 02JAN23

	JMBER OF DE EVENTS	NUMBER OF HOURS DEDICATED	NUMBER OF OFFICERS INVOLVED			NUMBER OF MAS PASSES	NUMBER OF ASD PASSES SUSPICION	NUMBER OF SFST PASSES	NUMBER OF ADSE PASSES
	NWC								
WEST REGION 6M00: LAMBTON	131	125.50	278	3,683	3,495	9	14	0	0
NUMBER OF DRIVERS ISSUED WARN RANGE SUSPENSIONS	IS T	ER OF DRIVE SUED ZERO OLERANCE ISPENSIONS	СН	BER OF DRIVERS IARGED WITH RED, OVER 80 OF REFUSAL	NUMBER IMPAIRE CHARG	OF RIDE	ABER OF EVENTS D Event ÿpe)	NUMBE OCCURREN AN IMPAIREI	CES WITH
	-	_	-	_	-	-	_	_	_
2		0		9	13		128	1	

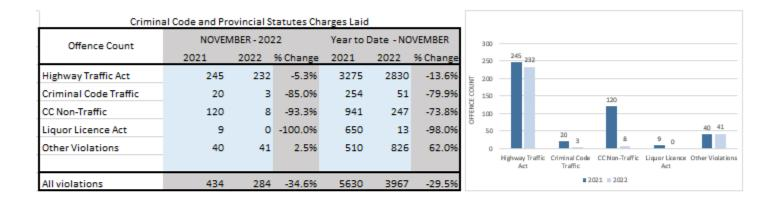
### ICON (INTEGRATED COURT OFFENCE NETWORK)

 Starting Year
 2022

 Starting Month
 NOVEMBER

 Ending Month
 NOVEMBER

LAMBTON OPP Integrated Court Offence Network NOVEMBER - 2022



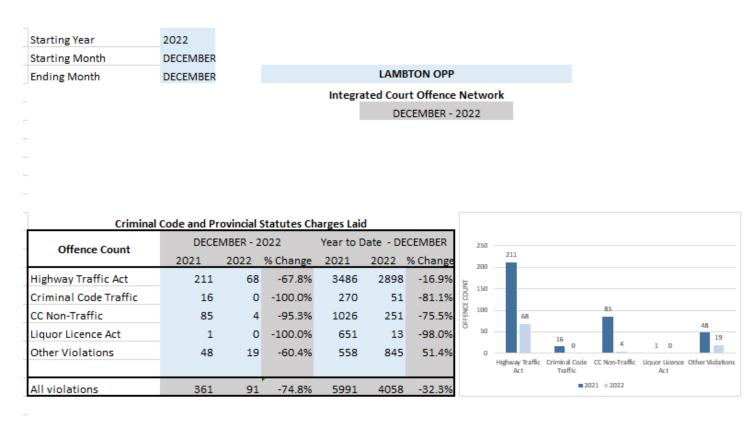
	Traffic F	Related Cl	harges								
Offence Count	NOVEN	Year to Date - NOVEMBER			180 - 160 -	171					
	2021	2022	% Change	2021	2022	% Change		147			
Speeding	147	171	16.3%	2313	1820	-21.3%	LN 120 -	- 84			
Seatbelt	0	7		97	108	11.3%	0 100 - 00 100 -				
Impaired	16	з	-81.3%	215	36	-83.3%	H 60 -				
Distracted	2	2	0.0%	16	32	100.0%	40		0 7	16	2 2
All violations	165	183	10.9%	2641	1996	-24.4%	u u	Speeding	Seathelt	Impaired	Distracted
									2021 20	22	

Integrated Court Offence Network data is updated on a monthly basis: Data could be as much as a month and a half behind Data Utilized

Ministry of Attorney General, Integrated Court Offence Network

Integrated Court Offence Network Business Intelligence Cube

## ICON (INTEGRATED COURT OFFENCE NETWORK)



	Traffic	Related (	Charges									
Offence Count	DECE	022	Year to Date - DECEMBER			14		20				
Offence count	2021	2022	% Change	2021	2022	% Change	12	20				
Speeding	120	38	-68.3%	2433	1858	-23.6%	UND II					
Seatbelt	2	0	-100.0%	99	108	9.1%	5	50 — 01				
Impaired	14	0	-100.0%	229	36	-84.3%	10	10	38			
Distracted	1	0	-100.0%	17	32	88.2%		20			14	
								0		2 0	D	1 0
All violations	137	38	-72.3%	2778	2034	-26.8%		3	Speeding	.5eatbelt	Impaired	Distracted
										2021 20	122	

Integrated Court Offence Network data is updated on a monthly basis: Data could be as much as a month and a half behind

#### Data Utilized

Ministry of Attorney General, Integrated Court Offence Network

Integrated Court Offence Network Business Intelligence Cube

## **FALSE ALARM INCIDENTS**

#### **NOVEMBER**

Municipality	No. of Alarms	Municipality
Lambton Shores	8	Lambton Shores
St. Clair Township	12	St. Clair Township
Dawn-Euphemia	1	Dawn-Euphemic
Plympton-Wyoming	3	Plympton-Wyom
Brooke-Alvinston	1	Brooke-Alvinston
Warwick	3	Warwick
Enniskillen	0	Enniskillen
Petrolia	5	Petrolia
Oil Springs	0	Oil Springs
November Total	32	December Total





To report suspicious activity or non-urgent requests for police assistance call 1-888-310-1122

or to remain anonymous, call Crime Stoppers at 1-800-222-8477 (TIPS)

#### DECEMBER

Municipality	No. of Alarms	
Lambton Shores	12	
St. Clair Township	14	
Dawn-Euphemia	2	
Plympton-Wyoming	6	
Brooke-Alvinston	0	
Warwick	6	
Enniskillen	0	
Petrolia	8	
Oil Springs	0	
December Total	48	

# **OBJECTIVES OF THE CSO / MEDIA RELATIONS**

- Distribute media releases in relation to the BIG4 corporately driven driving behaviours; impaired driving, aggressive driving, distracted driving and lack of seatbelt use.
- Seek community involvement by utilizing media releases with regard to property crimes such as break and enter, theft, mischief, drugs and wanted persons; with proven success.
- Prepare and distribute media releases in relation to major incidents throughout Lambton County.
- Work collaboratively with the Lambton Crime Unit, Community Street Crimes Unit, Operational Analyst and Sarnia-Lambton Crime Stoppers.
- Use social media to help promote upcoming OPP events
- Work closely with the Auxiliary Unit to assist in any upcoming events

#### NUMBER OF TARGETED MEDIA RELEASES:

A total of 19 media releases were distributed for the month of November.

A total of **37 media releases** were distributed for the month of **December**.

#### **PUBLIC EDUCATION CAMPAIGNS:**

- On November 23, 2022, a "Fraud Awareness" release was issued along with upcoming seminar dates and locations for public education.
- On November 18, 2022, the media/CSO attended the Blackburn News Sarnia location and provided radio interviews about winter driving tips, winter vehicle preparation and fraud awareness.
- November and December saw multiple posts in relation to Cops for Cans, Operation Christmas Tree and Toy drives throughout the county.
- The month of December saw multiple posts in relation to the OPP Festive RIDE season and results of those RIDE programs.
- On December 21, 2022, Winter driving tips and weather warnings were issued prior to a pending storm the following day.
- Lock-it or Lose-it messaging was posted on December 31, 2022, in response to a high-profile theft suspect who was wanted after being released on bail.
- Multiple road closures due to fatal collisions or weather were posted.

#### **OTHER NEWS:**

- The Lambton CSO has been providing content to the Sarnia Lambton Crime Stoppers to showcase crime in the area with their "Crime of the Week" segment both on the SLCS website and radio broadcasts weekly.
- The Lambton CSO has been presenting the OPP KIDS program at area schools during this reporting session.
- An alert was posted on all OPP West Region social media accounts after a suspect colliding with police vehicles while attempting to escape.
- A new West Region OPP Instagram account has been created, opening new avenues to reach end users. The Lambton CSO continues to post on all platforms. @ontarioprovincialpolicewest



Great work by Lambton Auxiliary officers and PC Gordon at the Cops for Cans fundraiser at Rob's No Frills, Corunna where non-perishable food donations were collected for the Inn of the Good Shepherd - November 19, 2022



Successful day 1 to Toy drive in Forest-November 26, 2022



OPP West Region @OPP\_WR · Dec 3

Another successful day at the @TOWNofPETROLIA Independent grocery store food drive. Officers from #LambtonOPP will be at the store again tomorrow from 10-2 to collect more donations which help local families this holiday season. Stop by and contribute if you are able. ^jb

.....



One of many food/toy drive posts - December 3, 2022

### SCHOOL RESOURCE OFFICERS - NOVEMBER / DECEMBER 2022

The School Resource Officer (SRO) continued foot and vehicle patrols inside and outside of both county secondary schools during November and December. Emphasis was placed on driving issues during the lunch periods and end of school when most driving complaints are reported.

The SRO also continued presenting in class sessions to both secondary schools with subjects including law, drug abuse, bullying, social media awareness and safety.

The SRO assisted many of the counties primary grade schools as well during this period regarding youth bullying issues and social media awareness discussions.

#### **NOVEMBER 2022**

**Petrolia-**17-year-old female reporting her ex-boyfriend, 17 years old, assaulted her. The female went to the hospital with injuries, concussion, and bruises. Female later disclosed a historical sexual assault. Male was subsequently arrested/charged and later released to his father.

17-year-old male student from local high school received a threatening phone call from unknown caller. After further police investigation, revealed that the phone number belonged to a 14-year-old male youth residing in Sarnia. Youth was spoken to by Police and diverted by way of verbal warning. Guardian was spoken to/informed at the time the warning was issued.

17-year-old female and 17-year-old boyfriend hanging out at local public school. Several youths arrived on location and a physical altercation ensued between numerous parties. Youths were located by Police. Youths and parents were spoken to. Youths were diverted by way of verbal warning due to having insufficient evidence to proceed with anything further.

17-year-old female and mother reporting to her local high school Vice Principal that an incident took place at their residence after school hours, already reported to Police. Parent of female wanted to make staff aware that a 50-year-old male is not welcomed to communicate or see their daughter. It was reported the male attended the female's workplace and uttered threats to a 3<sup>rd</sup> party that he was going to come after her. Male was contacted by School Resource Officer and warned to cease all contact with the female. Parents not wanting to press charges at this time.

Mother requesting police for assistance with her 14-year-old daughter being out of control in the home and damaging property. Police attended; situation was diffused. Youth was diverted by way of verbal warning.

**Corunna-**Third party complaint that his employee was harassed by three other youths while on his break. The youths involved were between the ages of 15-17 years of age. All youths were located by Police and diverted by way of verbal warning.

16-year-old female youth reporting that a male wearing all black with a ski mask and hood on pulled a knife on her at the local post office. After obtaining a description of the male from the female, Police were able to locate the 15-year-old male down the street. He was placed under investigative detention and searched incident to detention for weapons. SITD revealed brass knuckle folding knife. Male was arrested for assault with a weapon and weapons dangerous. Male was released to his mother.

**Forest-**Mother reporting that her 15-year-old son, who lives with a family friend threatened to attend her residence and smash her vehicle as well as attend fathers address and shoot him in the head.

Safety planning discussed with victims. Male was arrested the following day by the School Resource Officer without incident. The male was subsequently released to his grandfather.

For the month of November, there were 3 occurrences relating to mental health involving youths ages 15-16 years.

There were 6 motor vehicle collision occurrences during November involving youths ages 15-16 years of age.

Numerous traffic stops were conducted, resulting in 4 youths being warned under the HTA while 4 youths were issued Provincial Offence Notices under the HTA/CAIA.

#### DECEMBER 2022

Petrolia- 14-year-old female student engaged in a physical altercation with a 17-year-old male. Female stated male was previously charged with sex offences involving her cousin and was just getting back at the male. After further Police investigation, female/father were spoken to, and female was diverted to a community program (Sarnia-Lambton Rebound).

Ongoing issues between friends and fellow students at local high school, 14 years of age. All parties involved were suspended from school for their actions. Not criminal in nature. Parents and youth spoken to.

Forest- Trouble with youth-involving two males aged 14 and 16 years old pushing over Christmas decorations at a local park. Minor damage caused. Both students and parents spoken to. Youths diverted by verbal warning/community program through Sarnia-Lambton Rebound.

Corunna-14-year-old male spoken to by Police for uttering threats over social media. Youth and parents spoken to. Male diverted by way of verbal warning.

Brooke-Alvinston- 17-year-old male party had been speaking via social media with a female party. Female party convinced male to send photographs of him flexing his abs and his groin area, which was covered in clothing. The male forwarded these images and then discovered that it was not a female, rather a male, who then began extorting him for money. The 17-year-old male sent \$476.00 in iTunes gift cards, as well as PayPal payments. The male party wanted to make police aware of the situation only. Unable to obtain any information about the suspect. Safety planning completed.

For the month of December, there were 3 occurrences relating to mental health and 3 occurrences relating to suicidal ideations, all involving youths ages 15-17 years.

There were 3 motor vehicle collision occurrences during the month of December, involving youths ages 15-16 years of age.

Numerous traffic stops were conducted, resulting in 3 youths being warned under the HTA while 1 youths was issued Provincial Offence Notices under the HTA.

# **COMMUNITY STREET CRIME UNIT NOVEMBER/DECEMBER**

During the months of November & December 2022 Lambton CSCU investigated 13 occurrences.

Lambton CSCU members laid a total of 64 charges

- Lambton CSCU wrote 10 warrants for a drug trafficking and property related investigations. The unit completed 5 warrant service entries.
- Lambton CSCU executed a section11 CDSA Search Warrant in Warwick Twp. Persons Charged: 1 – Charges: 9. Possession for the Purpose of Trafficking (x2), Possession of Property Obtained by Crime, Unauthorized possession of a weapon, Breaches of Release Order. Police located 26 grams of Cocaine, 7 grams of Fentanyl, recovered a stolen ATV and several prohibited weapons.
- Lambton CSCU executed a section 11 CDSA Search Warrant in Lambton Shores.
  - Persons Charged: 1 Charges laid 3.
  - Possession for the Purpose of Trafficking Fentanyl and Unauthorized Possession of Ammunition.
  - Police located 45 grams of Fentanyl and other drug paraphernalia.
- Lambton CSCU had been investigating a multi-jurisdictional trailer theft and fraud ring for several months that came to a conclusion. Last report we advised,
  - Persons arrested 2, Persons charged 2, Charges laid 65.
  - A third person has also been charged with 20 charges in relation to Trafficking in Stolen Goods over \$5000, Make Forged Document, Fraudulent Concealment, Destroying VIN, Deal in Forged Document.
  - In total 19 trailers and 1 UTV were recovered, with a total value of \$240,000 in recovered property that has been returned to their rightful owners.
- Lambton CSCU executed a section 11 CDSA Search Warrant in Lambton Shores.
  - Persons Arrested 2, Persons Charged 2, Charges 9.
  - Possession for the Purpose of Trafficking x 3 (Fentanyl, Cocaine, Methamphetamine),
     Unauthorized Possession of a Weapon, Possession of Property Obtained by Crime.
  - Search revealed 88 grams of Cocaine, 15 grams of Fentanyl, 8 grams of Methamphetamine, other pills and stolen property.
- Lambton CSCU executed a section 487 Search Warrant on Walpole Island in relation to a Break and Enter with stolen firearms.
  - Persons Arrested -1, Persons Charged -1, Charges 6.
  - Unauthorized Possession of a Firearm, Possession of Property Obtained by Crime, several breach of conditions and a small quantity of controlled substances.
  - The stolen gun safe was located, however the stolen firearms were not.
- Lambton CSCU executed a section 487 Search Warrant in Parkhill in relation to a B&E Theft from Lambton Shores.
  - Persons Arrested 1, Persons Charged 1, Charges 3.
  - Possession of Property Obtained by Crime (x4). There was much property seized from three counties – Lambton, Middlesex and Huron. This was great collaboration of a 3 CSCU's determining and tracking down the stolen property and returning to their rightful owners.

- Lambton CSCU assisted in the investigation of several overdose investigations.
- Lambton CSCU continues to offer support to frontline policing operations by taking samples of seized drugs and sending the samples to Health Canada for analysis.
- Lambton CSCU had one member seconded to the Provincial Joint Force Cannabis Enforcement Team (PJFCET) during most of this timeframe.



OPP West Region @OPP\_WR · 18s

Last month, through a thorough investigation, members of #LambtonOPP Community Street Crime Unit (CSCU) were able to recover close to \$240,000 worth of stolen property. Three individuals are now facing 86 charges as a result. Another great recovery from our many CSCU teams. ^jb



Over \$240,000 worth of recovered property by CSCU - November 22, 2022

## MAJOR CRIME UNIT – NOVEMBER/DECEMBER 2022

#### NOVEMBER 2022

- Crime members and OPP Criminal Investigations Branch continue with the investigation of the Andrew CHUTE homicide at the Marthaville Conservation Area.
- Crime members and CIB actively investigating an unsolved homicide on the Kettle & Stoney Point First Nation.
- 12 non-suspicious death investigations completed.
- 4 reported sexual assaults cases investigated.
- 6 fraud investigations.
- Members of the Lambton County Crime Unit preparing for trial R vs Evan WOLFE. Homicide on the Kettle & Stoney Point First Nation. The accused in this matter remains in custody.
- Crime investigating a robbery at the Arkona GOCO station. Person of Interest has been identified.

#### DECEMBER 2022

- Trial for Ravenswood Home Invasion. Two accused convicted on all charges. Sentencing to take place early 2023.
- Three reported sexual assault cases investigated.
- 10 sudden deaths investigated. One infant death, all non-suspicious.
- Crime Unit is involved in a multi-jurisdictional homicide. Case files being disclosed to the Crown Attorney through multiple rounds.
- 4 criminal harassment investigations conducted.

A vehicle with an unlocked door or an open window is an easy target. Protect your vehicle from theft. Always roll up your vehicle's windows, lock the doors, and pocket the keys when you park your car. Park in a well-lit area and never leave valuables in plain view.

Never leave your vehicle unattended while it is running. If you have a garage, use it and lock the door as well as your vehicle. Give only your ignition key to a parking lot attendant. Keep all other keys with you.

Keep your vehicle registration certificate and proof of insurance on you at all times. Don't leave these documents in the glove compartment.

OACP







# LAMBTON OPP CONTACT INFORMATION

#### **OPP CALLS FOR SERVICE:**

When you need to report an incident or wish to speak with an officer,

the numbers below will connect you to the nearest OPP Communications Centre throughout Ontario.

1-888-310-1122 1-888-310-1133 (TTY)

9-1-1 EMERGENCY If you call 9-1-1 for an emergency:

- ✓ Give your exact location. Include address and town or city as this will enable call taker to either handle
- $\checkmark$  The information or transfer you to the proper 9-1-1 centre.
- $\checkmark$  Give your telephone number including the area code.
- ✓ Advise the nature of your call.
- ✓ Listen to the call takers instructions depending on the location and type of incident, you may be transferred.
- $\checkmark$  Stay on the line until advised to hang up.

#### DETACHMENT HOURS / CONTACT INFO:

Point Edward	(Municipal)	102 St. Clair Street Point Edward, ON N7V 1N7	519-336-8691 519-336-5011 fax	Mon – Thurs & every other Friday 8-4 pm
Lambton OPP	Main Admin	4224 Oil Heritage Rd. P.O. Box 400 Petrolia, ON NON 1R0	519-882-1011	Mon – Fri
Petrolia	Centre		519-882-1014 fax	8-4 pm
St. Clair Township	(Satellite)	392 Lyndoch Street, Corunna, ON N0N 1G0	519-862-4680 519-862-1544 fax	Mon – Thurs & every other Friday 8-4 pm
Grand Bend	(May thru Sept. only)	58 Main Street Grand Bend, ON N0M 1T0	519-238-2345	May - September



#### CALLING INTO THE DETACHMENT:

- $\checkmark$  When calling the detachment at the above numbers you will receive an automated greeting.
- Press 1 if you need to report an incident or speak with an officer, this will transfer you to call taking
- Press 2 if you wish to speak with the administrative personnel during the above noted business hours. After hours you may leave a non-urgent message that will be followed-up on the next business day. Do not leave a request for assistance message

# <u>OUTSIDE PHONE</u> \* If you attend an office and the doors are locked or it is after hours – please pick up the phone outside of the detachment and you will be connected directly to the OPP Communications

#### **CRIMINAL RECORD CHECKS:**

For a complete list of requirements and information on how to apply for Criminal Record Checks, Police Information Checks and Police Vulnerable Sector Checks click the link below;

#### Ontario Provincial Police | Criminal Record Checks

#### CANADIAN ANTI-FRAUD CENTRE:

The <u>Canadian Anti-Fraud Centre</u> (CAFC) is the central agency in Canada that collects information and criminal intelligence on such matters as mass marketing fraud (i.e.: telemarketing), advance fee fraud (i.e.: West African letters), Internet fraud and identification theft complaints.

If you wish to report a fraud or require information on a possible fraud contact the Canadian antifraud centre;

Phone: 1-888-495-8501 OR E-mail: info@antifraudcentre.ca

#### **CRIME STOPPERS:**

You may contact Crime Stoppers from anywhere in Ontario at 1-800-222-8477, or by leaving an anonymous Web-Tip at <u>TipSoft - Web Tips Submission</u>

#### FRONTLINE SUPPORT UNIT (FSU):

The Frontline Support Unit (FSU) program is a differential response strategy that focuses on call management. This includes responsibility for the OPP's Citizen Self-Reporting (CSR) system which is an online police reporting system for members of the public to report specific occurrences directly to the OPP via the Internet. The FSU model will offer a call handling alternative for select calls for service allowing the deployment of resources to critical incidents or member engagement in proactive police activities. Through the use of technology, the OPP continues to improve our processes and service delivery in support of its vision.

#### **CITIZENS SELF REPORTING:**

The OPP's <u>Citizen Self Reporting</u> system allows you to submit a report from your computer or mobile device without going to an OPP detachment. All submissions will be sent directly to the OPP and reviewed by an officer. You may be contacted to provide more information. You must have a valid e-mail address in order to submit a report.

#### Use this system to report:

- Lost/missing property under \$5,000
- Stolen license plates or validation stickers
- Theft from a vehicle under \$5,000
- Mischief/damage to a vehicle under \$5,000
- Mischief/damage to property (other than a vehicle) under \$5,000
- Theft under \$5,000
- Driving Complaint

#### DO NOT use this system:

- If the occurrence is an emergency
- If the occurrence happened outside of OPP jurisdiction
- If there are any identifiable suspects
- If anyone was injured
- If the occurrence involves a weapon
- If the occurrence involves any damage to a motor vehicle due to an actual or apparent collision, including fail to remain collisions
- If the occurrence involves a break and enter to a place (e.g. unlawful entry and theft from a house, a building or a structure)
- If the occurrence involves drugs or gambling (including lottery tickets)
- If the occurrence involves a passport